



<u>Ledger Bank Details Report in Payment Voucher- 1.0</u>



Alpha Automation Pvt. Ltd.

Head Office

104-The Grand Apurva, Nr. Hotel Fortune Palace,

Nr. Digjam Circle, Airport Road - JAMNAGAR -Gujarat (India)

Phone No.: +91-288-2713956/57/58, 9023726215/16, 9099908115, 9825036442

Email : mail@aaplautomation.com

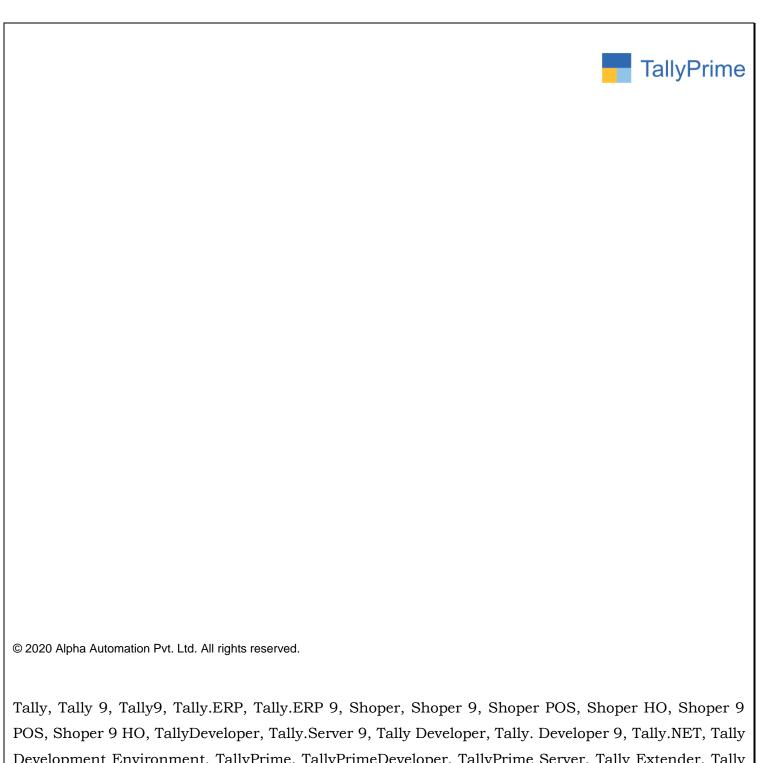
Branch Office

Rajkot : 807-Dhanrajni Complex, Nr. Hotel Imperial Palace, Dr. Yagnik

Road, RAJKOT (Gujarat).

Gandhidham: 92-GMA Building, 2nd Floor, Plot No. -297, Sector-12B.

GANDHIDHAM (Gujarat)



Tally, Tally 9, Tally9, Tally.ERP, Tally.ERP 9, Shoper, Shoper 9, Shoper POS, Shoper HO, Shoper 9 POS, Shoper 9 HO, TallyDeveloper, Tally.Server 9, Tally Developer, Tally. Developer 9, Tally.NET, Tally Development Environment, TallyPrime, TallyPrimeDeveloper, TallyPrime Server, Tally Extender, Tally Integrator, Tally Integrated Network, Tally Service Partner, TallyAcademy & Power of Simplicity are either registered trademarks or trademarks of Tally Solutions Pvt. Ltd. in India and/or other countries. All other trademarks are properties of their respective owners.

Version: Alpha Automation Pvt. Ltd. / Ledger Bank Details Report in Payment Voucher/1.0/ Oct-2020



Ledger Bank Details Report in Payment Voucher - 1.0

Introduction

• With This Add-on User get facilities to Print Ledger Bank Details Report in Payment Voucher.

Benefits

• User Can Print all Ledger Bank Details Report.

What's New?

• Compatible with Tally Prime

Important!

Take back up of your company data before activating the Add-on.

Once you try/purchase an Add-on, follow the steps below to configure the Add-on and use it.

Installation

- 1. Copy the TCP file in TallyPrime Folder.
- 2. Gateway of Tally → F1 (Help) → TDL & Add-on → F4 (Manage Local TDL) → Select Yes in Load TDL on Startup and give the file name of TCP File. After pressing the Enter Key will show TDL Status which should be as Loaded.

System requirements:

No additional hardware / software infrastructure is required for executing and operation this applications module



1. Activate the Add-on.

For TallyPrime Release 1.0

Go to Gateway of Tally → F1: Help → TDL & Add-On → F6: Add-On Features. Alternatively, you may press CTRL + ALT + T from any menu to open TDL Management report and then press F6: Add-On Features

Set "Yes" to the option "Enable Ledger Bank Details Report in Payment Advice?"

Add-On Features	
Enable Ledger Bank Details Report in Payment Advice? Yes	



2. User Can add Bank Details also in this form as Shown Below:

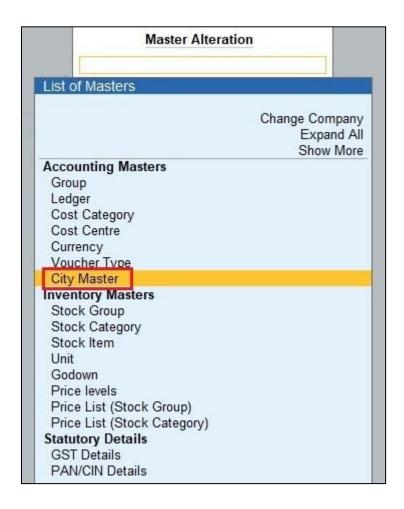
Payment Advice Configuration

Subject : Please Issue Payment of the following Persons from our CC Account Number 050025632145

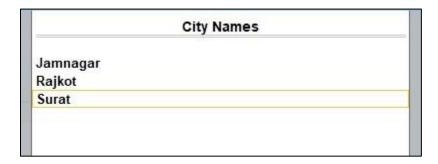
First Paragraph : Also Find Attached Vide Cheque No. 3250067

Detailed User Guide:

1. Gateway of Tally \rightarrow Accounting Masters \rightarrow City Master







2. Gateway of Tally \rightarrow Accounting Masters \rightarrow Ledger \rightarrow Select Ledger \rightarrow City

Ledger Alteration		S	mart Solutions		
Name : Maruti Infotech				Total Opening Balance	
(alias) :				45,500.00 Dr	
				Difference	
				45,500.00 Dr	
		Mailing Details			
Under	: Sundry Debtors (Current Assets)	Name Address	: Maruti Infotech : 102,Dhanvantari Complex,		ray of Tilly
Pricing level applicable	-		Nr.Yagnik Road		
Maintain balances bill-by-bill	: Yes		Rajkot.		
Default credit period		8	6.0	Default City	
Check for credit days during vouch	er entry: No	State City	: Gujarat : Jamnagar	Not Applicable	
Cost centres are applicable	: No	Country	: India	Jamnagar	
Cook Common and approvable		Pincode	=	Rajkot	
		Mobile no.	9745128596	Surat	
		Provide Contact Details	: No		Book
		Set/alter multiple mailing details	: No		3601
		Banking Details			iei i
		Provide bank details	: No		ing
		Tax Registration Details			
		PAN/IT No.	ii ii		ice Sheet
		Registration type	: Regular		& Loss A/c
		GSTIN/UIN			Summary Analysis
		Set/Alter GST details	: No		sy More Reports
	Opening Ba	alance (on 1-Apr-20) :			



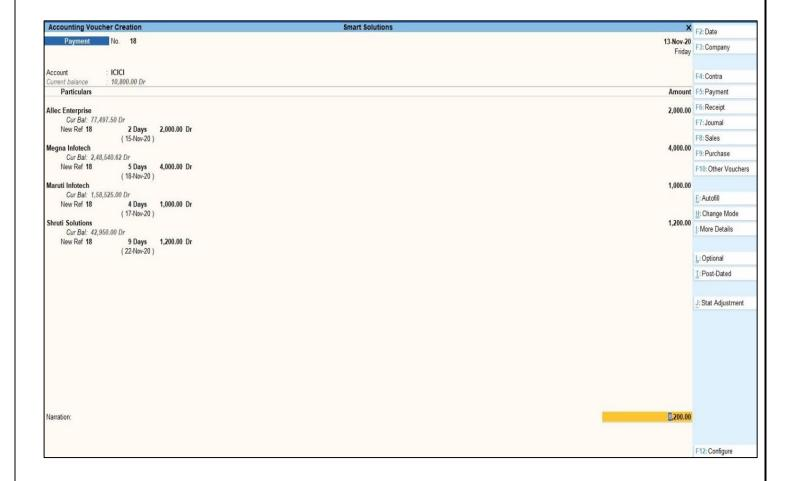
3. Gateway of Tally \to Accounting Masters \to Ledger \to Select Ledger \to Set "Yes" to the Option "Provide bank Details?"

We will Provide Branch Field Also.

Bank details for: Maruti Infotech						
ransaction Type						
-Fund Transfer						
A/c no.	: 052963214521	IFS code	: AXIS0123456			
Bank	: Axis Bank (India)	Branch : Jolly Bun	glow			
Company bank	: • End of List	-				

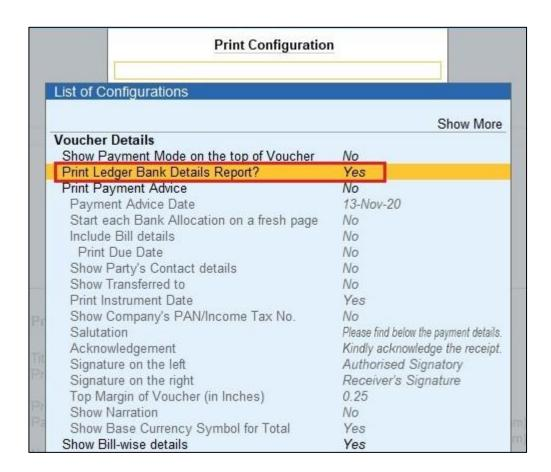


4. Gateway of Tally \rightarrow Vouchers \rightarrow Payment (F5).





5. Print (Alt + P) Set "Yes" to the Option "Print Ledger Bank Details Report?





6. Bank Detail Print in Payment Voucher as Shown Below:

To,

The Bank Manager

ICICI

Subject: Please Issue Payment of the following Persons from our CC Account Number 050025632145

Dear Sir, Date: 13-Nov-20

Also Find Attached Vide Cheque No. 3250067

Also find attached vide Cheque No.4589632

Sr.	Party Name	Bank Name	Account No.	IFSC	Branch	City	Amount Rs.
1	Allec Enterprise	ICICI Bank (India)	05696214521	ICIC012345	Patel Colony	Jamnagar	2,000.00
2	Megna Infotech	HDFC Bank (India)	5689415263	HDFC25674	Lal Bunglow	Jamnagar	4,000.00
3	Maruti Infotech	Axis Bank (India)	052963214521	AXIS0123456	Jolly Bunglow	Jamnagar	1,000.00
4	Shruti Solutions	Bank of India (India)	096214362	BOI0123456	Digjam Circle	Jamnagar	1,200.00
	Total	71:	5				8,200.00

For, Smart Solutions

Authorised Signatory



FAQ

Which version/release of TallyPrime does the add-on support?

This add-on will work only from Tally Prime Release 1.0 onwards.

How will I get support for this add-on?

For any functional support requirements please do write to us on mail@aaplautomation.com or call us at +91-288-2713956/57/58, +91-9023726215/16, 9099908115, 9825036442.

If I need some enhancements / changes to be incorporated for the add-on, whom should I contact?

Please to write to us on <u>mail@aaplautomation.com</u> with your additional requirements and we will revert to you in 24 hours.

Will new features added be available to us?

We offer one year availability of all support and new features free of cost. After one year, nominal subscription cost will be applicable to you to continue to get free support and updates.

What will happen after one year?

There is no fixed annual charge to be payable mandatory. However if any changes are required in our Add-On to make compatible with New Release of TallyPrime then the modification Charges will be applied.

I am using a multi-site. Can I use the same Add-on for all the sites?

No, one Add-on will work only for 1 site. You need to purchase again if you want to use the same Add-on for more sites.

TDL Management screen shows errors with the Add-on. What do I do?

Check whether the error is because of the Add-on or because of clashes between 2 TDLs (An add-on is also a TDL). In case of clashes, disable one or more TDLs and check which TDL has the error. If the Add-on has a problem, you can report it to us.



My Tally went into educational mode after installing the add-on. What do I do? Go into Gateway of Tally \rightarrow Press F1 (Help) \rightarrow TDL & Add-on \rightarrow Press F4 and remove the Add-on from the list and Restart Tally.